

Product datasheet

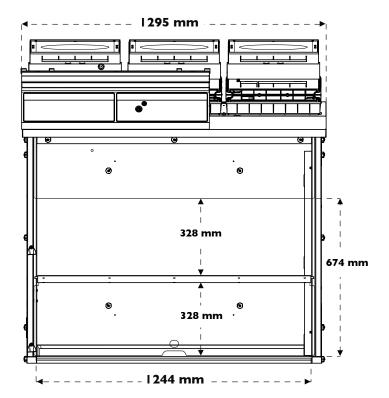
Captair 483 Smart

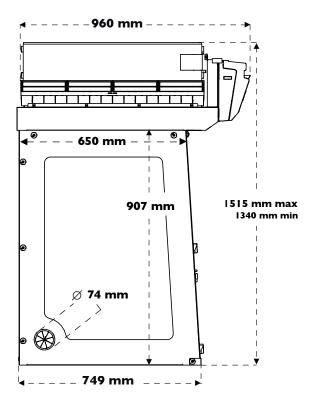
Ductless filtering fume hoods











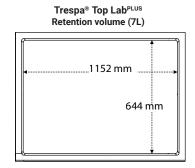
Heights according to the filtration column configuration		
Type 1C or 1P	1340 mm	
Type 2C or 1P1C or 1C1P	1435 mm	Please add 150mm between the last filter and the ceiling to allow a good air recirculation and to replace filters easily
Type 1P2C or 1P1C1P	1515 mm	

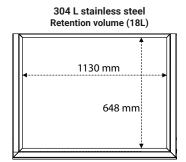
Work surfaces with built in spill tray

Tempered glass
Retention volume (8L)

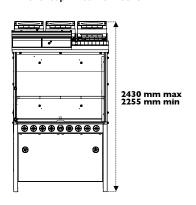
1179 mm

585 mm





Benchcap: fixed work bench



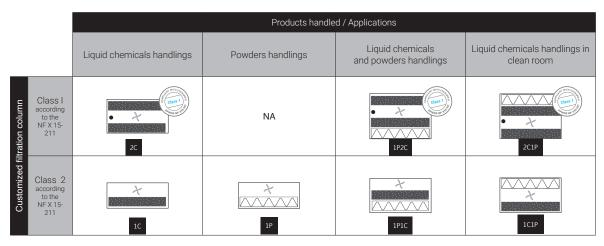


Ductless Filtering Fume Hoods





Modular design of the filtration column allows to adapt to every protection needs



Carbon filtration for gases and vapours

AS:For organic vapours BE+:Polyvalent for acid + organic vapours F:For formaldehyde vapours K:For ammonia vapours 0.1 µm in size

Particulate filtration for powders

HEPA H14:99.995 % efficiency filtration of particles over 0.1 μm in size ULPA U17:99.999995 % efficiency filtration of particles over

→ Ventilation

Molecode
 Automatic alarm to
 detect a filtration fault



Class 1 = Maximum safety

Safety Standards	AFNOR NF X 15-211:2009: France - BS 7989: England DIN 12 927:Germany - EN 1822:1998 (HEPA H14 & ULPA U17 Filters) - CE Marking
Air Flow	660 m3/h - 135 CFM
Air Face Velocity	0.4 to 0.6 m/s - 79 fpm to 118 fpm
Voltage/Fequency	110-230 V / 50-60 Hz
Power consumption	160 W
Sash openings	Total openings or new reverso sash
Structure	Corrosion resistant electro-galvanized steel coated with anti-acid polymer
Side and front panels	Chemical resistant acrylic
Filtration module	Polypropylene

Equipment

Communication interface	Simple communication by audible and light pulses: unit running time, air face velocity, automatic alarm to detect a filtration fault, fan failure alarm	
Filtration technology	3 columns that can be configured to handle liquids, powders, or both	
Carbon filtration for gases and vapours	Following filtration column configuration (see table above)	
Particulate filtration for powders	Following filtration column configuration (see table above)	
eGuard	APP for remote control to monitor the hood, change the settings, and deliver safety alerts immediately to your devices (mobile, tablet and PC)	
Internal lighting	LED lighting > 650 Lux	
Anemometer	Air face velocity alarm	
Anemometer	Air face velocity indicator	
Chemical Listing	List of approved chemicals	
Ceiling lighting	Optional ceiling light button	

Accessories

Work Surfaces	Tempered glass / Trespa® Top LabPLUS / 304 L stainless steel
Molecode	Detection sensor for : Type S, for solvents / Type A, for acids / Type F, for formaldehydes
Benches	Fixed (Benchcap)
Bench equipment	Technical gases outlets, water outlets, front control valves, sink, power sockets (Only compatible with Trespa® Top Lab plus worktop and fixed bench)
Particulate Pre-filter	Protects the main filter(s) from dust
Transparent Back Panel	Clear acrylic panel for easy viewing



Since 1968, **Erlab** has been a specialist, inventor and world leader in **ductless, zero-emission filtering fume hoods for laboratories** to provide total safety in chemical handling.

1 Erlab filtration

We provide technologies to protect laboratory staff from inhaling chemicals. This is made possible thanks to our **Research and Development (R&D) department**, which has continuously improved our filtration technology **for more than 50 years.** That's why, in 2009, we invented the **ERLAB ABOVE** label for tried and tested filtration technology.

2 The AFNOR NF X 15-211: 2009 standard

Erlab's filtration technology conforms to the **NF X 15-211: 2009 standard,** the industry's most demanding standard for molecular filtration, developed by a committee of independent scientists and specialized manufacturers.

This text imposes performance criteria linked to:

- Filtration efficiency
- Containment efficiency
- · Air face velocity
- Documentation: chemical listing

3 The ESP programme

A set of three services included with the purchase of each device designed to ensure your safety.

- eValiQuest Risk analysis Determination of protection needs Determination of ergonomic needs.
- ValiPass Certified installation Total safety for handling.
- **ValiGuard** Ongoing monitoring Preventative and maintenance inspections Device reconfiguration based on protection needs Development of handling.
- 4 Flex technology

The combination of molecular and particulate filtration technologies allows a single device to meet laboratories' protection needs. This innovation from Erlab's R&D department offers unprecedented **flexibility, versatility and value.** A single device can be reconfigured over time and easily reassigned to other applications.

5 Smart technology

Smart technology is a **simple and innovative** means of communication that improves safety. This technology uses a light and sound signal to indicate the user's level of protection. The advantages of the technology are:

- 1/ Light pulsation: Real-time communication via LED light pulses intuitively alerts the user to the device's operating status.
- 2/ Simplicity: One-touch activation.
- 3/ Detection system: The exclusive detection system continuously monitors filtration performance.
- 4/ Built-in monitoring: This service provides direct access to the status, settings and history of your device.

+33 (0) 2 32 09 55 80 | ventes@erlab.ne

United States +1 800-964-4434 | captairsales@erlab.com

+86 (0) 512 5781 4085 | sales.china@erlab.com.

Spain +34 936 732 474 | export.south@erlab.net

United Kingdom +44 (0) 1722 341 940 | export.north@erlab.n

Italy +39 (0) 2 89 00 771 | export.south@erlab.r